


Zehnder ComfoWell 625

Technical specification for a modular system comprising an attenuator and manifold system



Advantages

Zehnder ComfoWell 625 is a modular system comprising an attenuator, fine filter, active carbon filter and manifold box. At a width of 625 mm, it can be used for connecting ten ComfoTube tubes. The system features compact dimensions and good attenuation, and is also easy to clean.

The pipework is connected to the end pieces via connectors. All other components can easily be connected with sliding profiles. There is a direct connection between all components. Optimal sound reduction can be achieved with a series circuit of two attenuators.

High-efficiency fine filters up to filter class F9 are available for the system. Neutralisation of odours can be ensured by using active carbon filters.





ComfoWell as manifold box





ComfoWell as filter housing





Mounting plate

End plate Mounting set





Spacer frame

Fine dust filter F7





Fine dust filter F9

Active carbon filter FC

Technical specifications

Zehnder ComfoWell 625					
Housing	Galvanised sheet steel				
Inner lining	Closed-cell melamine resin foam				
Permissible operating temperature	-25 to +60 °C				
Maximum air volume	480 m ³ /h at normal ventilation level				

Benefits

- Everything from a single source: with attenuator, fine filter, active carbon filter and manifold boxes, all functions are available for air treatment
- Easy installation owing to the modular structure, compact dimensions and connection of the components with sliding profiles

Article numbers

Description	Article number
Attenuator CW-S 625	990 323 505
Manifold box CW-D 625	990 323 630
Filter housing CW-F 625	990 323 555
Mounting plate CW-M 625-12 x 75	990 323 631
Mounting plate CW-M 625-12 x 90	990 323 632
End plate CW-P 625 – DN 150	990 323 636
End plate CW-P 625 - DN 160	990 323 637
End plate CW-P 625 – DN 180	990 323 638
End plate CW-P 625 - DN 200	990 323 639
Spacer frame CW-DF 625	990 323 634
Fine dust filter CW-F7 625	990 323 653
Fine dust filter CW-F9 625	990 323 654
Active carbon filter CW-FC 625	990 323 655
Mounting set CW-K-625 – ComfoAir Q350/450 TR	990 323 643
Mounting set CW-K-625 - ComfoAir Q600 ST	990 323 642

Description

Attenuator:

Zehnder ComfoWell attenuator CW-S 625. Compact rectangular attenuator with high-efficiency special sound attenuation pack and low pressure losses. The attenuator can be used on its own or in combination with any add-on from the ComfoWell system. It is connected to all add-ons with a folded joint and clamping rail to create an airtight seal. The attenuation element can be removed for inspection and cleaning. The attenuator is mounted on a wall or ceiling with height-adjustable mounting brackets. Mounting accessories are supplied with the unit.

Technical specifications:

■ Insertion loss: from 13.7 dB / 250 Hz

■ Housing: galvanised sheet steel

■ Attenuation element: special foam with hygienic coating

Dimensions: length: 500 mm; depth: 625 mm; height: 230 mm

Manifold box:

Zehnder ComfoWell manifold box CW-D 625. Compact soundabsorbing manifold box with closed-cell, attenuating inner lining, fits mounting plate for ComfoTube 12 x 75 or 12 x 90 ventilation tubes. The mounting plate connection can be moved from the front to the side. The manifold box can be used on its own or in combination with any add-on. It is connected to all add-ons with a folded joint and clamping rail to create an airtight seal. The manifold box features an access panel for easy cleaning and adjustment of the ComfoTube ventilation tubes. Mounting

accessories are supplied with the unit.

• Material: galvanised sheet steel

Dimensions: length: 230 mm; width: 625 mm; height: 230 mm

Filter housing:

Zehnder ComfoWell filter housing CW-F 625. Compact filter housing for mounting in supply line, to accommodate pollen filter F7 or active carbon filter element.

Filter elements are not supplied with the unit. The manifold box can be used on its own or in combination with any add-on from the ComfoWell system. It is connected to all add-ons with a folded joint and clamping rail to create an airtight seal. It is mounted with adjustable mounting brackets; mounting accessories are included.

■ Material: galvanised sheet steel

■ Dimensions: length: 300 mm; width: 625 mm; height: 230 mm

Mounting plate:

Zehnder ComfoWell mounting plate CW-M 625-12 x 75 or 90 for connecting 12x Zehnder ComfoTube 75 or 90 flexible ducts. Supplied with guard and clamping rails. Mounting plate can also be used for mounting in concrete.

End plate:

Zehnder ComfoWell end plate CW-P 625 – DN150 / DN160 / DN180 / DN200 (with central support) for connecting the ComfoWell attenuator and distribution system to a DN150 / DN160 / DN180 / DN200 round duct. Clamping rails included.

Spacer frame:

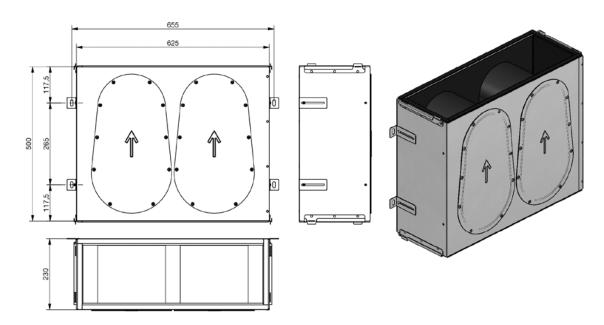
Zehnder ComfoWell spacer frame CW-DF 625 to compensate for uneven surfaces when components and mounting plate (concreted in place) are at 90°. Spacer frame includes the necessary mounting accessories.

Filter:

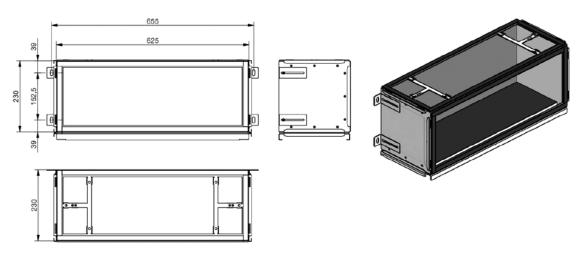
Filter for mounting in filter housing CW-F 625. Available filter classes include F7 (pollen filter), F9 (fine dust filter) and an active carbon filter for odour neutralisation.

Dimensional drawings

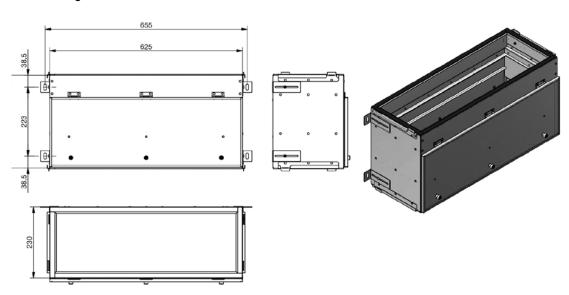
Attenuator



Manifold box

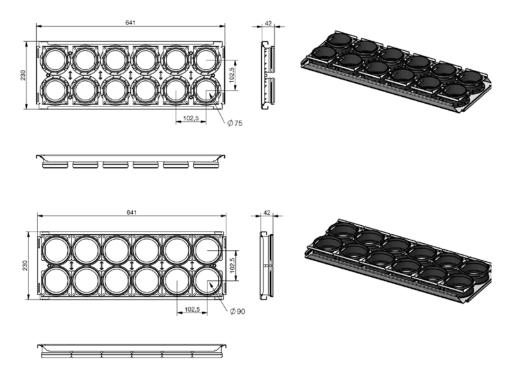


Filter housing

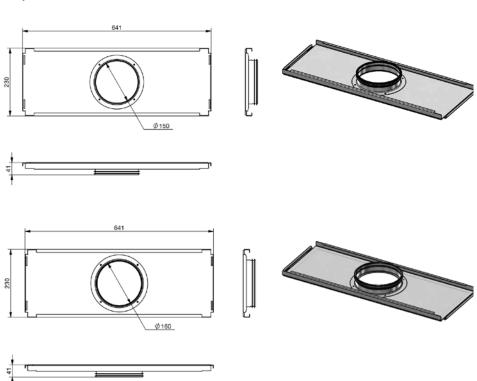


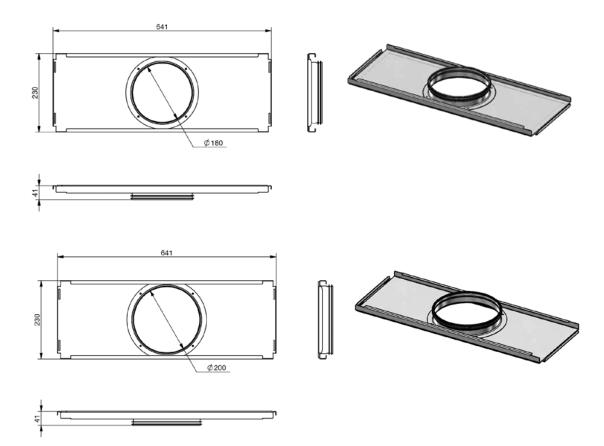
4

Mounting plate

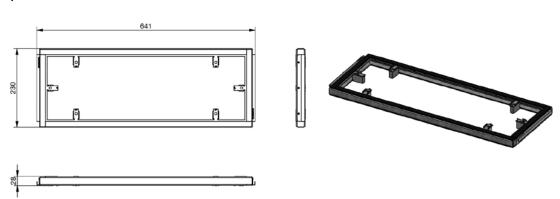


End plate

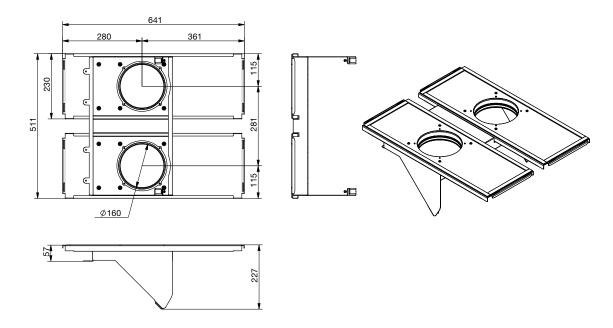




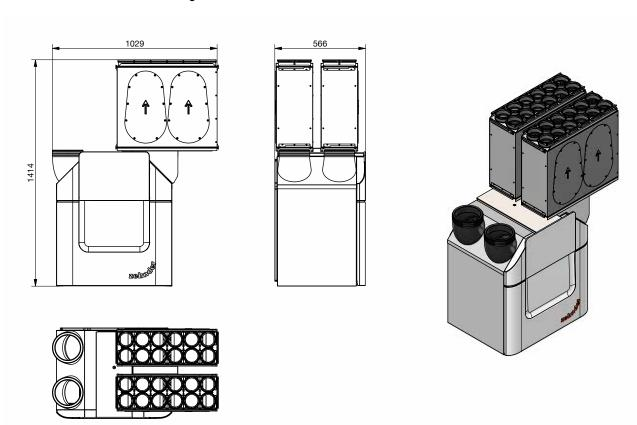
Spacer frame



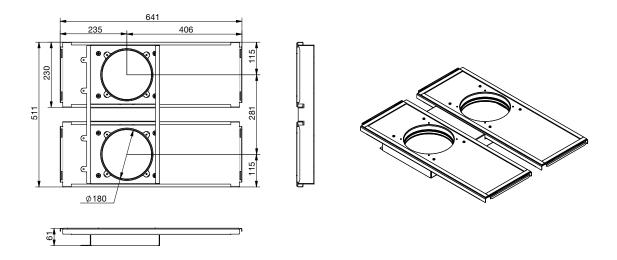
Mounting set ComfoAir Q350/450 TR



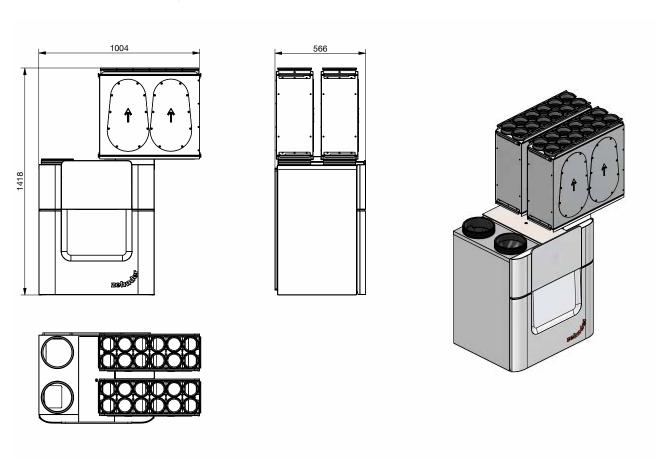
ComfoAir Q350/450 TR with mounting set



Mounting set ComfoAir Q600 ST

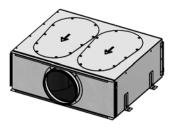


ComfoAir Q600 ST with mounting set



Usage scenarios


Standalone






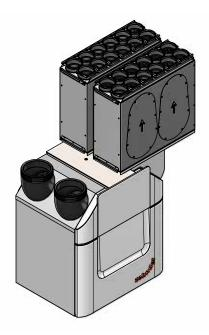


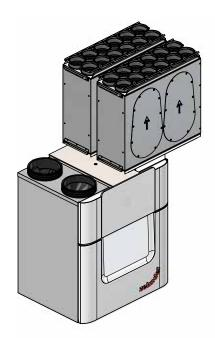
Combined





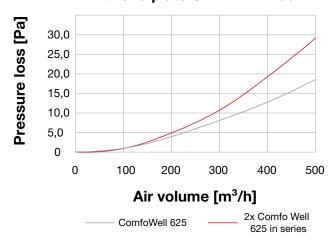
Compact with ventilation unit





Pressure losses

ComfoWell attenuator CW-S 625 with end plate CW-P – DN180



Insertion loss

1x end plate CW-P 625 + 1x attenuator CW-S 625 + 1x end plate CW-P 625 or mounting plate CW-M 625

Insertion loss with one attenuator*								
Frequency [Hz]	63	125	250	500	1,000	2,000	4,000	8,000
[dB]	3.0	8.9	13.7	18.7	12.0	18.6	14.6	12.9

1x end plate CW-P 625 + 2x attenuators CW-S 625 + 1x end plate CW-P 625 or mounting plate CW-M 625

Insertion loss with two attenuators*								
Frequency [Hz]	63	125	250	500	1,000	2,000	4,000	8,000
[dB]	9.2	17.0	23.4	23.8	21.0	34.2	26.4	22.6

^{*} Insertion loss measured in accordance with EN ISO 7235 (pink noise)



Zehnder ComfoWell Manifold


w/ twist-connect terminations

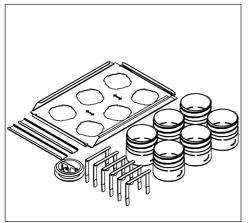
zehnde

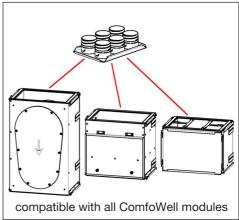
CW-M 220 4-port manifold CW-M 320 6-port manifold CW-M 420 8-port manifold CW-M 520 10-port manifold CW-M 625 12-port manifold

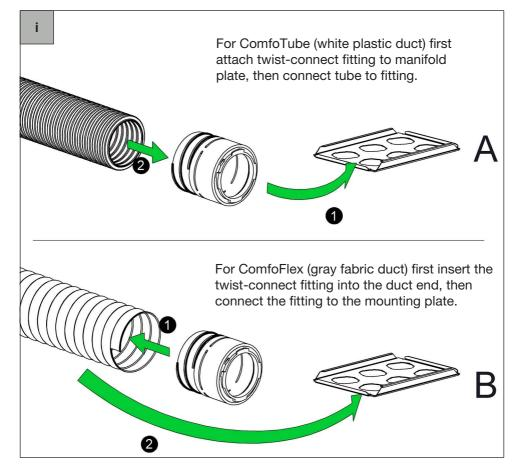


Installer Manual

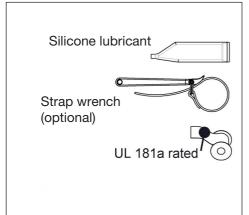


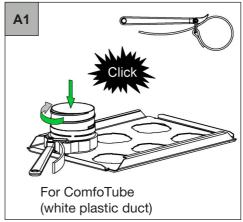


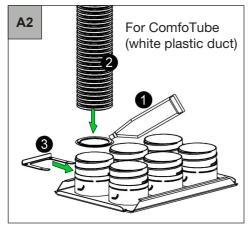


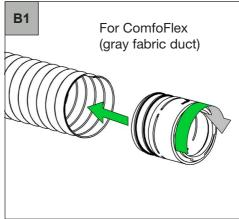


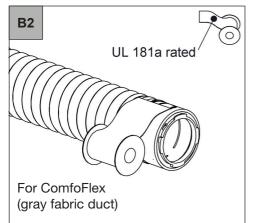
2 2019.09.17

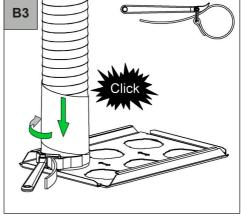






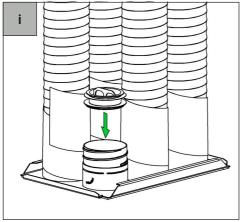






2019.09.17

3



To cap an un-used port, install twist connector and push red plug all the way to the bottom past slots.

